

Excel as an Consortium Management Tool

EIFL General Assembly, 6th-8th November 2018 Doha

MA Tatjana Timotijević
MA Boris Đenadić
National Library of Serbia
tatjana.timotijevic@nb.rs

About KoBSON

Serbian Library Consortium for Coordinated Acquisition

5 Members - National Library of Serbia (NLS) is the head of Consortium + 4 State Universities and their Faculties and research institutes

Financing - centralized - Ministry of Education, Science and Technological Development

28 subscriptions - all institutions included in license get the access to a product

Making decision what we will subscribe - Ministry

Next steps...

- Ministry makes financial decisions and signs the contract with NLS
- NLS coordinates all activities:
- negotiates with Ministry of Science for budget
- negotiates with publishers for subscription
- doing tenders with publishers for all members
- doing payment for all members

Next steps...

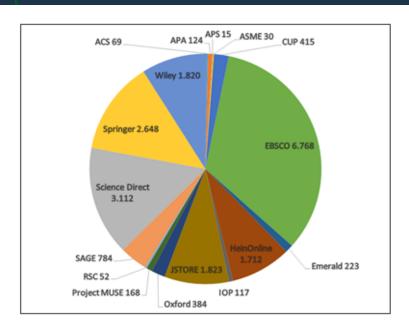
- That's why we do not need some advanced tool to track all subscriptions for different members, with different publishers, status of their tenders and payment
- All we need is a unique evidence for consortium prices, price increase trends ...
- Evidence for tracking all stages of Public Procurement Procedure (PPP)
- Usage statistics
- Reports

For all of those statistics we use MS Excel

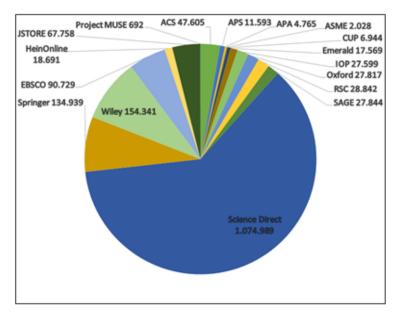
Making decision about subscriptions to e-resources

• Several criteria:

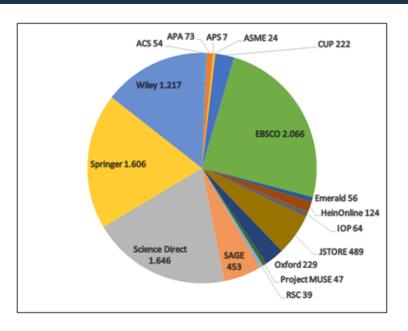
- number of downloaded articles
- price per downloaded article
- number of journals included in publisher collection
- number of journals with JCR IF (Journal Citation Report Impact Factor)
- number of articles published by Serbian authors with subscribed publishers



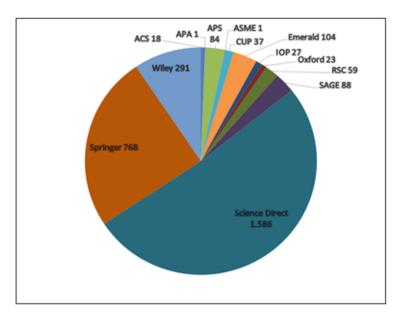
Number of subscribed journals



Number of downloaded articles in 2017.



Number of available journals with IF



Number of articles published by Serbian authors

What we have in 2018?

Elektronski časopisi

Izdavači:

- AA Am Antiq Soc
- AG Am Chem Soc
- AP Am Inst Phys
- PA Am Psych Assoc
- MB ASME
- CD Cambridge
- EM Emerald
- Inst Phys Publ
- OX Oxford Journals
- RC RSC
- SG SAGE
- SD Science Direct
- SP Springer/Kluwer
- Wiley

Elektronske knjige

- CL Cleveland Med Index
- EB EBSCO eBook
- GB Google Books
- OAS DOAR
- HE Hein On Line
- JS JSTOR
- OB Open Book Publishers
- PM PubMed knjige
- SD Science Direct
- SP Springer
- Wiley

Indeksne baze

- IN INIS
- PM MEDLINE
- sc scopus
- SF SciFinder
- III Web of Science

Agregatori: Total subscriptions 28

CI Cairn.info

• OA DOAJ

EB EBSCO

FM Free Medical

• HE Hein On Line

HW High Wire

JS JSTOR

MU Project MUSE

TE TEEAL

DOI DoiSerbia

E-journals

Publishers: 14

Vendors: 5/6 (OA)

E-books

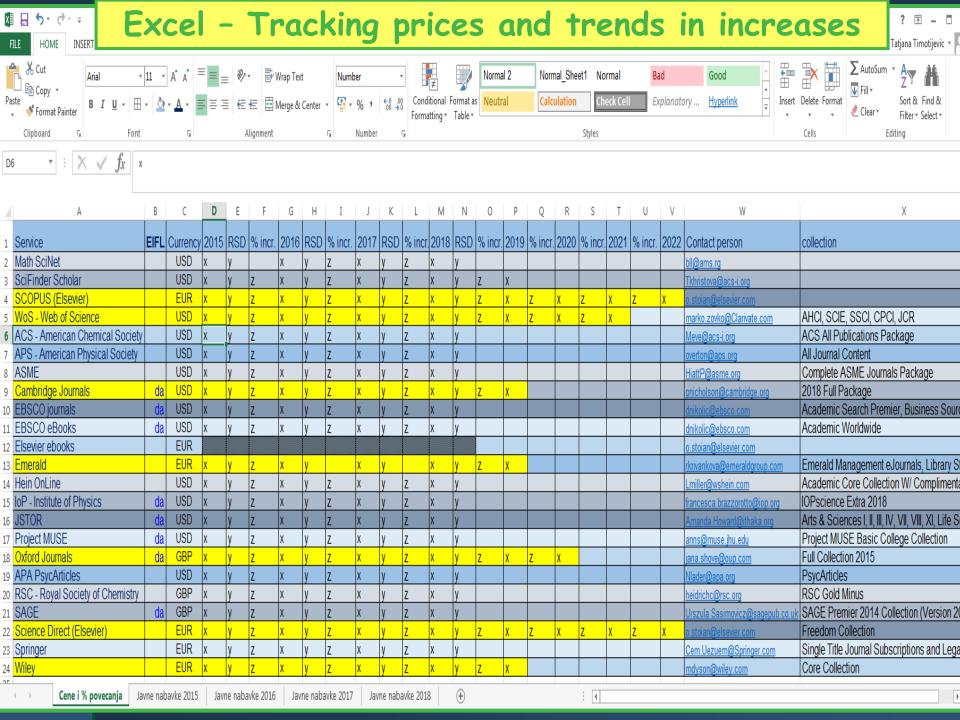
Publishers: 3

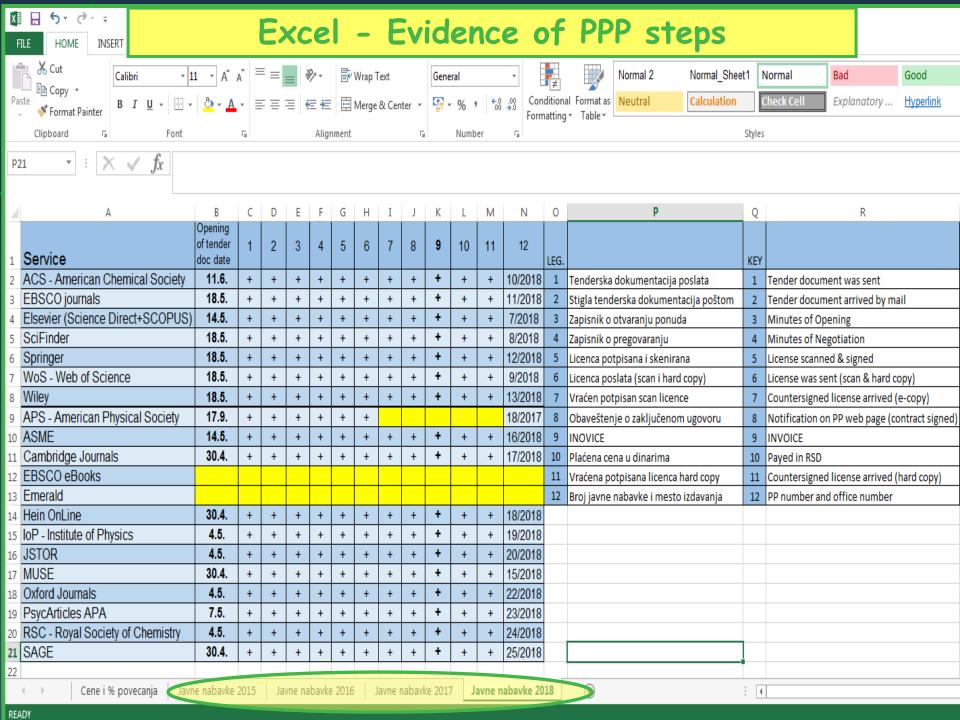
Vendors: 3/5(OA)

Referral databases

Publishers: 3

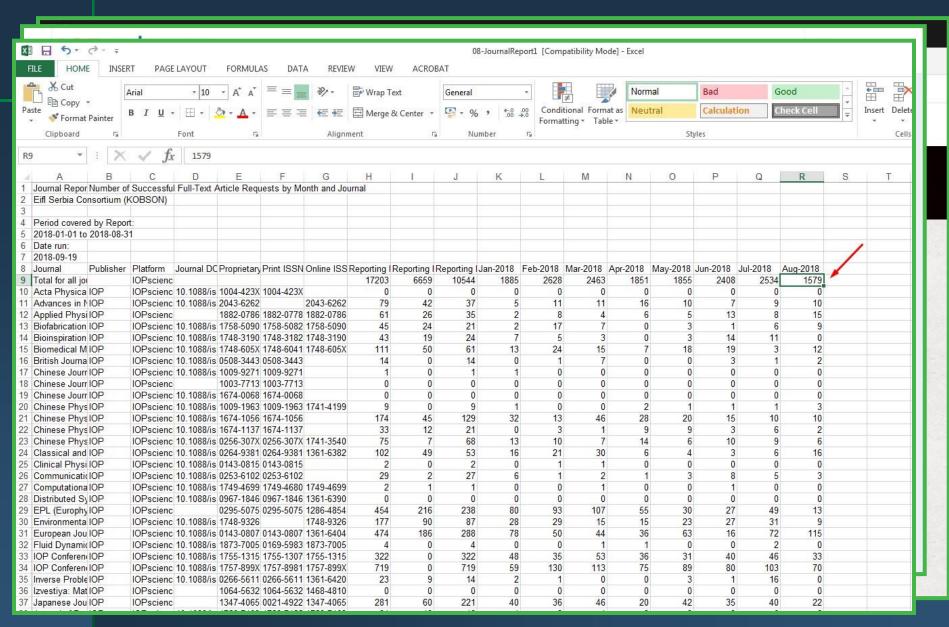
Vendors: 3 (OA)





Excel for usage statistics

Publisher website/admin account, download statistics, enter to our Excel...



Excel - usage statistics

Number of downloaded articles/books/records from citation databases (WoS, SCOPUS)

K299	\forall : \times \checkmark f_x																
4	А	В	С	D	Е	F	G	Н	1	J	K	L	М	N	0	Р	
1	servis	godina	jan	feb	mar	apr	maj	jun	jul	avg	sep	okt	nov	dec			
59	CUP	2013	1.272	1.182	1.040	1.142	1.006	860	767	771	838	879	855	804	11.416	12	
60	CUP	2012	969	995	1.314	1.057	1.028	972	682	589	868	898	1.014	903	11.289	12	
61	CUP	2011	745	736	1.005	1.002	922	921	770	683	1.017	827	1.104	947	10.679		
62	CUP	2010	919	924	1.063	755	816	567	418	401	483	826	665	877	8.714		
63	CUP	2009	653	510	528	555	578	593	619	365	602	850	831	916	7.600		
64	CUP	2008	418	558	929	464	703	754	407	282	514	852	745	839	7.465		
65	CUP	2007	417	482	592	453	164	540	561	285	499	388	719	637	5.737		
66	CUP	2006	447	314	301	333	476	375	381	243	280	755	542	1.718	6.165		
67	CUP	2005	763	549	899	412	1.506	705	617	31	187	48	497	267	6.481		
68	CUP	2004	10	37	39	4	11	9	12	46	85	58	357	953	1.621		
69	EDCCC	2040	C 404	0.000	7.504	E 254	0.000	4.070	4.046	2 202					44.040		
70	EBSCO	2018	6.181	6.286	7.524	5.751	6.066	4.872	4.249	3.283	C 407	C E0.4	0.450	7.044	44.212	8	
71	EBSCO	2017	8.861	8.692	9.057	8.421	7.884	7.794	5.473	5.405	6.187	6.594	8.450	7.911	90.729	12	
72	EBSCO	2016	12.574	9.817	11.888	10.290	9.670	8.703	7.432	7.176	7.558	9.259	9.149	9.733	113.249	12	
73	EBSCO	2015	11.383	8.571	10.595	8.450	6.835	7.453	7.555	5.883	6.290	9.281	9.095	13.401	104.792	12	
74 75	EBSCO EBSCO	2014 2013	15.914	9.827	11.726 11.923	10.742	13.186 10.162	9.674	10.084 8.479	6.285	8.035	9.432	13.961 13.307	14.935	133.801	12 12	
76	EBSCO	2013	12.215 8.569	9.689	12.664	10.497 11.886	13.078	8.190 9.264	9.064	7.018	8.257 7.713	10.687	12.007	15.862 12.809	127.887 124.544	12	
77	EBSCO	2012	9.685	8.891	11.238	6.844	2.072	6.330	5.095	5.357	6.786	7.843	11.306	10.624	92.071	12	
78	EBSCO	2010	8.570	9,659	9.820	7.847	8.111	7.036	6.184	4.566	6.983	7.303	10.379	18.556	105.014		
79	EBSCO	2010	7.175	9.039	8.046	8.717	10.008	7.074	7.316	4.441	5.779	5.511	6.600	7.854	87.608		
80	EBSCO	2008	5.710	5.984	6.600	7.165	5.767	6.396	6.156	5.315	6.071	6.080	6.794	9.707	77.745		
81	EBSCO	2007	6.069	7.449	7.292	10.666	6.715	4.652	5.901	4.299	4.866	6.410	5.924	6.957	77.200		
82	EBSCO	2006	8.399	11.138	10.380	5.221	9.798	8.043	6.823	5.028	7.094	6.555	6,640	5.708	90.827		
83	EBSCO	2005	7654	6780	10544	8731	7958	6872	7546	6593	6.707	7527	8012	8479	93.403		
84	EBSCO	2004	5.593	8.028	7.818	5.606	5.740	4.598	6.447	5.366	4.585	5.788	5.214	6.993	71.776	,	
85	EBSCO	2003	3.276	3.544	3.918	5.276	3.869	4.110	4.418	4.151	4.572	4.717	5.200	5.178	52.229		
86	22000	2000	0.27	0.011	0.010	0.270	0.000	1.110	1.110	1.101	1.012	11.11	0.200	0.110	02.220		
87	Emerald	2018	1.475	1.582	1,213	1.144	1.468	1.062	1.153	962					10.059	8	
88	Emerald	2017	1.553	1.372	1.371	1.605	1.866	1.326	1.213	1.398	1.132	1.356	2.004	1.373	17.569	12	
89	Emerald	2016	1.428	1.905	1.735	1.695	1.871	1.535	1.059	1.032	1.709	1.447	1.361	1.322	18.099	12	
90	Emerald	2015	915	1.176	1.432	1.250	1.040	2.149	1.626	1.801	1.646	1.649	1.362	2.344	18.390	12	
91	Emerald	2014	1.659	1.049	1.945	1.898	1.424	0	0	293	1.083	1.019	923	1.456	12.749	12	
92	Emerald	2013	2.085	1.643	1.543	1.316	1.413	1.421	856	851	1.334	1.457	1.306	1.241	16.466	12	
93	Emerald	2012	1.079	1.435	1.447	1.347	1.443	1.400	1.218	1.719	798	1.016	1.231	2.132	16.265	12	
94	Emerald	2011	1.592	1.674	1.438	875	1.047	797	920	773	841	937	1.446	1.252	13.592		
95	Emerald	2010	1.264	2.193	1.675	643	990	872	542	235	661	991	1.176	1.085	12.327		
96	Emerald	2009	1.060	901	1.105	1.071	820	1.231	1.043	903	915	1.081	1.098	1.123	12.351		
97	Emerald	2008	860	752	692	983	730	1.155	1.039	697	1.186	1.396	1.124	904	11.518		
98	Emerald	2007	411	976	934	729	809	219	560	530	1.065	669	943	695	8.540		
99	Emerald	2006	797	443	641	277	353	371	907	551	587	561	824	646	6.958		
100	Emerald	2005	641	384	963	170	0	0	0	68	382	179	740	331	3.858		
101	Emerald	2004	171	337	295	104	97	141	567	716	498	496	316	692	4.430		
102	Emerald	2003				1	375	226	341	131	500	176	147	261	2.158		
										_							

We use those results for:

- · Different kind of Analysis and Reports (NLS, Ministry)
- Posting to KoBSON website (statistics)
- Negotiation with publishers (price per article, usage trends...)
- Negotiation with funders for budget (criteria listed on slide 5 for making decision if we have to cancel some subscriptions)
- Organizing promotions and trainings if statistics are decreasing

KoBSON website - Page with usage statistics for individual publisher

EleČas >

EleKnjige >

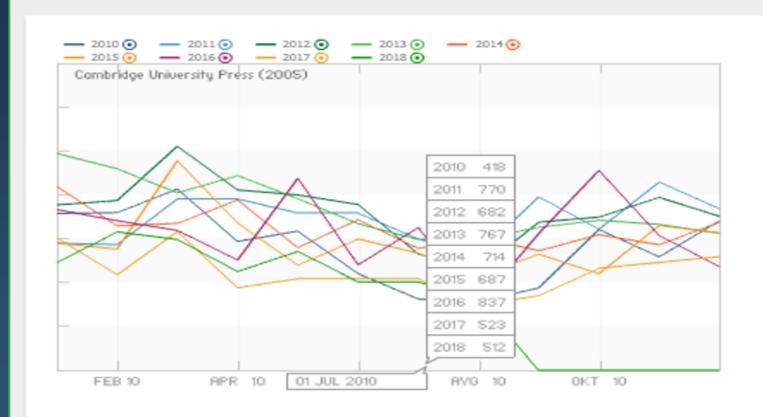
Naši u WOS >

Brza stranica >

Pomoć >

Početak / KoBSON / Statistike

Cambridge University Press





Thank you

Web adresa: http://kobson.nb.rs E-mail: kobson@nb.rs